

Interdisciplinary Project based Design S

## Project analysis

MIXED USE ARCHITECTURE, OFFICE BUILDINGS, RESIDENTIAL - 2017 - LANDSHUT, GERMANY

Architects: Architekturbüro Leinhäupl + Neuber

Area: 1400.0 m<sup>2</sup>

Alice Chauvin Troy Cheung Jaime de Rosendo

### "Concrete meets Corten" Residential and Office Building

#### **Functions**

- 2 offices and 1 apartment
- Basement underground car parking

### Materials

- 3-storey reinforced concrete building clad with corten steel slabs
- Ceiling and roof with concrete core activation
- Narrow and difficult building ground with 70% slope inclination

### **Guiding Principles**

- recyclable and regional building materials
- avoidance of composite materials
- minimization of energy consumption

### Orientation

- follow different contour lines of the mountain
- adapts to the topography
- views to the old town of Landshut
- Slope water from the mountain is used for heating and cooling



# Building analysis

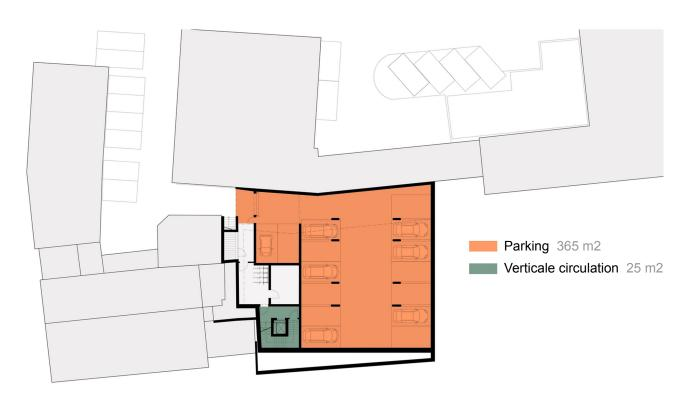




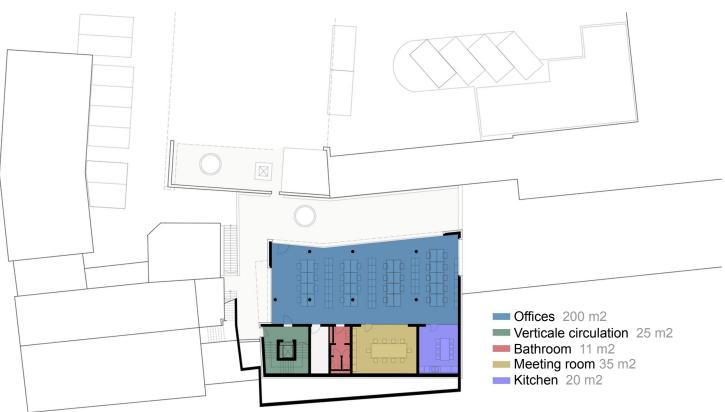




## Basement analysis



## Ground floor analysis



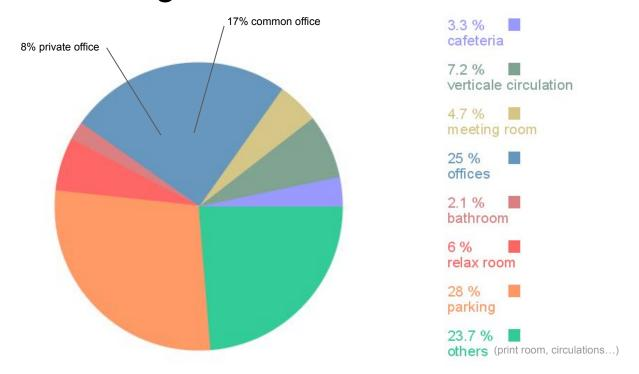
## First floor analysis



## Second floor analysis




## Functions diagram

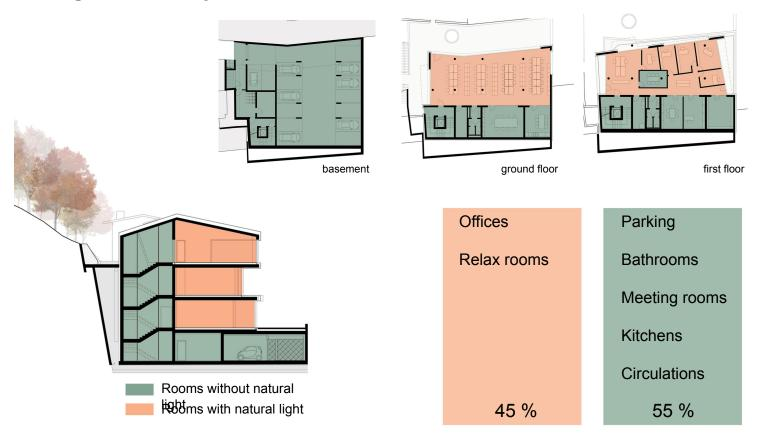


# Light analysis





## Light analysis



second floor

### Office capacity

### Minimum spaces pro worker

- 2,5- 3m high
- 2m² free surface
- 8-10m³ working space
- 1.5m between tables

### Accesses

- min. 1m corridors and doors
- min. 0.8-0.9m 1 person
- min. 1.2-1.4m 2 persons
- min. 1m stairs

### Parking

- min. 4.5x 2.25m each spot
- min. 2.5m corridors

#### **Tables**

- 60-72 x 60-84cm 1 person
- 60-72 x 90-126cm 2 persons
- 105-130 x 96-130cm 3 persons

### Bathroom

- min. 1 bathroom (< 100m² or <10 pers.)</li>
- min. 2 bathrooms (< 200m<sup>2</sup> or <30 pers.)
- min. 3 bathrooms (< 300m² or <40 pers.)</li>

### Cafeteria

required for offices with more than 50 pers.

## Capacity - Descaling To Site Estimations

Max Persons: 18

Max Persons: 20

Total Sqm: 202	Total Sqm: 186	Total Sqm: 116	OVERALL SQM: 507
	Break Room: 37m2		
Office: 125m2	Office: 70m2	Office: 23m2	
Circulation: = 25m2	Circulation: = 25m2	Break Room: 56m2	Max Cars: 14
Bathroom: = 11m2	Bathroom: = 11m2	Bathroom: = 8m2	Total Sqm: 250
Meeting Rooms: 21m2	Meeting Rooms: 18m2	Kitchen: = 13m2	Circulation: 25m2
Cafeteria: 20m2	Misc Room: 25m2	Misc Room: = 16m2	Parking: 225m2
Ground:	First Floor:	Second Floor:	Basement

Max Persons: 11

# OF PERSONS: 49

